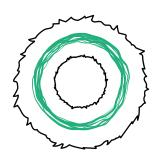
WREATHKEEPER*
STORAGE BAG

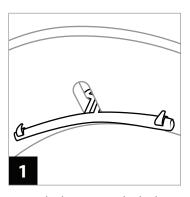
Model No. TK-10107 | TK-10111 | TK-10112 TK-10113 | TK-10115 | TK-10116



How to use your wreath storage bag



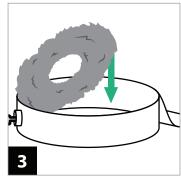
Rattan / Wicker Frame



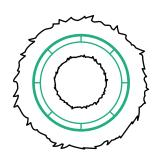
Insert the hanger inside the bag with the handle facing outside.



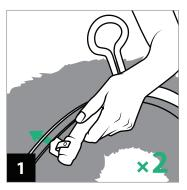
Grab onto the handle and tighten the drawstring.



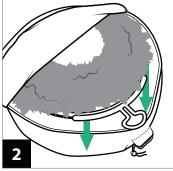
Insert your wreath and attaching the frame to the hanger hooks.



Metal Frame



Attach both hooks on the metal hanger to your wreath frame.



Insert the wreath with the hanger facing the hole.



Grab onto the handle and tighten the drawstring.

