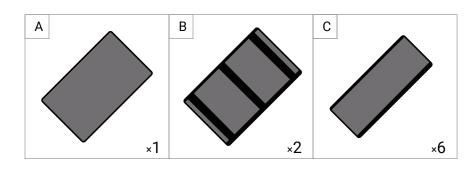
Tall Collectible Storage Bag

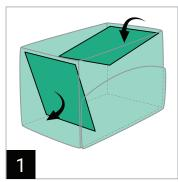
Model No. TK-30026-RS | Assembly Instructions



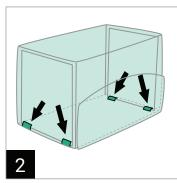
Please lay out all parts and read instructions prior to assembly.



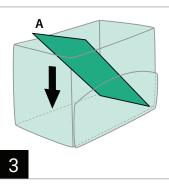
How to assemble your Tall Collectible storage bag



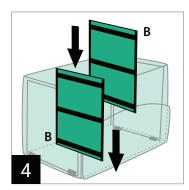
Rotate the side frames down until vertical



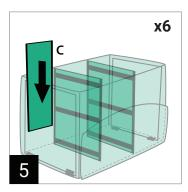
Secure the side frame with the velcro tabs at the bottom of the bag



Insert the bottom panel



Insert and position the wide dividers creating three equal sections within the bag. Use part C as reference for the placement of these dividers.



Insert the short dividers as needed in between the bag walls and the wide dividers.

